# securitum

# Security report

**SUBJECT** 

Security tests of the https://app.addy.io/ web application Source code analysis

DATE

16.08.2023 - 29.08.2023

**RETEST DATE** 

15.09.2023

LOCATION

Cracow (Poland)

**AUTHOR** 

Dariusz Tytko

**VERSION** 

1.1

## securitum

## Executive summary

This document is a summary of work conducted by Securitum. The subject of the test was the addy.io (AnonAddy) web application available at https://app.addy.io/. As part of the tests, the provided source code of the application was also analyzed.

Tests were conducted using the following roles: authenticated and unauthenticated user (visitor of the website).

During testing, no significant vulnerabilities were identified. Low-risk vulnerabilities were reported, as well as several informational points.

During testing, particular emphasis was placed on vulnerabilities that might in a negative way affect confidentiality, integrity or availability of processed data.

The security tests were carried out according to generally accepted methodologies, including: OWASP TOP10, (in a selected range) OWASP ASVS as well as internal good practices of conducting security tests developed by Securitum.

An approach based on manual tests (using the above-mentioned methodologies), supported by several automatic tools (i.a. Burp Suite Professional, SonarQube, ffuf), was used during the assessment.

The vulnerabilities are described in detail in further parts of the report.

## Status of the issues after retest (15.09.2023)

Issue	Risk	Status
SECURITUM-234116-001: The ability to exceed the limits set by application plans	LOW	Fixed
SECURITUM-234116-002: Username enumeration	LOW	Fixed
SECURITUM-234116-003: Changing the email address does not require reauthentication	INFO	Implemented
SECURITUM-234116-004: Enabling 2FA does not require re-authentication	INFO	Implemented
SECURITUM-234116-005: Disabling 2FA does not require using 2FA	INFO	Partially implemented
SECURITUM-234116-006: Generating a new backup code for 2FA does not require re-authentication	INFO	Implemented
SECURITUM-234116-007: The ability to recreate the state of the application generating one-time codes (TOTP)	INFO	Implemented

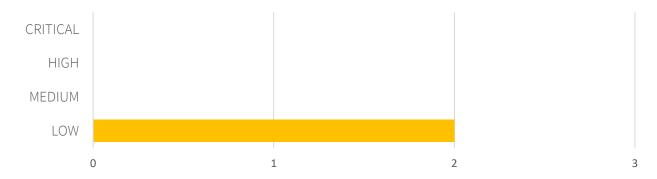
### Risk classification

Vulnerabilities are classified on a five-point scale, that reflects both the probability of exploitation of the vulnerability and the business risk of its exploitation. Below, there is a short description of the meaning of each of the severity levels:

- CRITICAL exploitation of the vulnerability makes it possible to compromise the server or network device, or makes it possible to access (in read and/or write mode) data with a high degree of confidentiality and significance. The exploitation is usually straightforward, i.e. an attacker does not need to gain access to the systems that are difficult to reach and does not need to perform social engineering. Vulnerabilities marked as 'CRITICAL' must be fixed without delay, mainly if they occur in the production environment.
- HIGH exploitation of the vulnerability makes it possible to access sensitive data (similar to the 'CRITICAL' level), however the prerequisites for the attack (e.g. possession of a user account in an internal system) make it slightly less likely. Alternatively, the vulnerability is easy to exploit, but the effects are somehow limited.
- MEDIUM exploitation of the vulnerability might depend on external factors (e.g. convincing the user to click on a hyperlink) or other conditions that are difficult to achieve. Furthermore, exploitation of the vulnerability usually allows access only to a limited set of data or to data of a lesser degree of significance.
- LOW exploitation of the vulnerability results in minor direct impact on the security of the test subject or depends on conditions that are very difficult to achieve in practical manner (e.g. physical access to the server).
- INFO <u>issues marked as 'INFO' are not security vulnerabilities per se</u>. They aim to point out good practices, the implementation of which will lead to the overall increase of the system security level. Alternatively, the issues point out some solutions in the system (e.g. from an architectural perspective) that might limit the negative effects of other vulnerabilities.

## **Statistical overview**

Statistical overview after tests:



Additionally, 5 INFO issues are reported.

Statistical overview after retest (15.09.2023):

No vulnerabilities. 1 INFO issue is reported.

# Contents

Security report1
Executive summary2
Status of the issues after retest (15.09.2023)2
Risk classification
Statistical overview2
Change history6
Vulnerabilities in the web application7
[FIXED][LOW] SECURITUM-234116-001: The ability to exceed the limits set by application plans
[FIXED][LOW] SECURITUM-234116-002: Username enumeration
Informational issues11
[IMPLEMENTED][INFO] SECURITUM-234116-003: Changing the email address does not require re authentication
[IMPLEMENTED][INFO] SECURITUM-234116-004: Enabling 2FA does not require re-authentication 13
[PARTIALLY IMPLEMENTED][INFO] SECURITUM-234116-005: Disabling 2FA does not require using 2FA
[IMPLEMENTED][INFO] SECURITUM-234116-006: Generating a new backup code for 2FA does no require re-authentication
[IMPLEMENTED][INFO] SECURITUM-234116-007: The ability to recreate the state of the application generating one-time codes (TOTP)

# Change history

Document date	Version	Change description
15.09.2023	1.1	After the retest, the following information was added:
		<ul> <li>"Status of the issues after retest" section in the executive summary.</li> <li>Statistical overview.</li> <li>"Status after retest section" for all issues.</li> </ul>
29.08.2023	1.0	Creation of the report.

Vulnerabilities in the web application

# [FIXED][LOW] SECURITUM-234116-001: The ability to exceed the limits set by application plans

### **STATUS AFTER RETEST**

The vulnerability has been fixed. During the retest, it was not possible to add a number of resources exceeding the set limit.

### **SUMMARY**

It has been observed that the application lacks protection against race-condition attacks. As a result, in many places within the application, it is possible to exceed the limits imposed by application plans (e.g., one can add more rules than allowed by the purchased plan). The vulnerability is generic and applies to all limits in the application. The bypass of the rule limit presented in the PoC section should be treated as an example.

More information about race-condition vulnerability:

• <a href="https://portswigger.net/web-security/race-conditions">https://portswigger.net/web-security/race-conditions</a>

### **PREREQUISITES FOR THE ATTACK**

An account in the application.

### **TECHNICAL DETAILS (PROOF OF CONCEPT)**

The following steps were taken to confirm the existence of the vulnerability:

1) The request below was sent 19 times to add 19 rules (limit of the rules was 20):

```
POST /api/v1/rules HTTP/2
Host: app.addy.io
Cookie: [...]
User-Agent: Mozilla/5.0 (Windows NT 10.0; Win64; x64; rv:109.0) Gecko/20100101 Firefox/116.0
Accept: application/json, text/plain, */*
Accept-Language: pl,en-US;q=0.7,en;q=0.3
Accept-Encoding: gzip, deflate
Referer: https://app.addy.io/rules
X-Requested-With: XMLHttpRequest
Content-Type: application/json
X-Xsrf-Token: [...]
Content-Length: 221
Origin: https://app.addy.io
{"name":"Test","conditions":[{"type":"sender","match":"contains","values":["test"],"currentCondit
ionValue":""}], "actions":[{"type":"subject", "value":"test"}], "operator": "AND", "forwards":true, "re
plies":false,"sends":false}
```

- 2) Then, the above request was sent an additional 5 times; the requests were sent simultaneously, using the Burp Suite Repeater tool.
- 3) As a result, it was possible to add three more rules (making a total of 22), thus exceeding the limit by 2 rules (the limit was 20).

The vulnerability arises from the fact that adding the resource (in this case, the rules) is not an atomic operation. First, the number of resources of a given type is checked, then the value is compared with the limit, and if the limit is not exceeded, a resource is added. If another HTTP request, adding a resource, is sent at a moment when the state (number of the resources) has not yet been updated, it is possible to add a resource even though, at the end of this operation, the limit will be exceeded.

The code responsible for adding a new rule is presented below. It can be observed that two significant steps - checking whether the limit has not been exceeded and the addition of the rule, are performed as two independent operations:

```
public function store(StoreRuleRequest $request)
{
    // Add Limit for Rules
    if (user()->hasReachedActiveRuleLimit()) {
        return response('You\'ve reached your maximum rule limit', 403);
    }

$conditions = collect($request->conditions)->map(function ($condition) {
        return collect($condition)->only(['type', 'match', 'values']);
    });

$actions = collect($request->actions)->map(function ($action) {
        return collect($action)->only(['type', 'value']);
    });

$rule = user()->rules()->create([
[...]
```

### LOCATION

The vulnerability is generic and applies to all limits in the application.

### RECOMMENDATION

It is necessary to ensure the atomicity of resource adding operations (between HTTP requests). Below are presented example solutions:

- Using the locking mechanism provided by the database engine.
- Introducing asynchronous resource addition the HTTP request only adds to the queue a command to add a resource, and then resources are added based on the entries in the queue by a separate process/thread, which checks the limits.

It should be noted that implementing protection against race-condition attacks may not be trivial and requires a deep understanding of the consequences of the changes being made. For example, using locking mechanisms in the database can lead to deadlock issues.

More information:

• <a href="https://portswigger.net/web-security/race-conditions#how-to-prevent-race-condition-vulnerabilities">https://portswigger.net/web-security/race-conditions#how-to-prevent-race-condition-vulnerabilities</a>

## [FIXED][LOW] SECURITUM-234116-002: Username enumeration

#### **STATUS AFTER RETEST**

The vulnerability has been fixed. The CAPTCHA is validated first. As a result, automating the enumeration of usernames and user emails is more difficult.

### **SUMMARY**

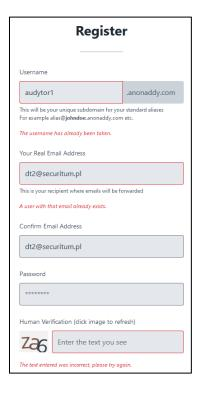
It has been noticed that the application allows one to check whether a given username and email are used in the application. The list of valid email addresses used in the application can be exploited to perform further attacks (e.g., sending phishing emails).

### **PREREQUISITES FOR THE ATTACK**

None – anonymous access to the application.

### **TECHNICAL DETAILS (PROOF OF CONCEPT)**

A vulnerability has been detected in the registration functionality. Entering an existing username or email address during registration returns an error indicating that the name is already taken. It is worth noting that despite the use of the CAPTCHA mechanism, the vulnerability can be exploited automatically. This is due to the fact that the correctness of the name and email is checked even if the CAPTCHA code is incorrect:



### **LOCATION**

https://app.addy.io/register

#### RECOMMENDATION

securitum

It is recommended to make the automation of the enumeration attack more difficult. For this purpose, the CAPTCHA code should be verified before checking the correctness of the user's data.

# Informational issues

# [IMPLEMENTED][INFO] SECURITUM-234116-003: Changing the email address does not require re-authentication

### **STATUS AFTER RETEST**

The recommendation has been implemented. When changing the email address, it is necessary to provide the password.

### **SUMMARY**

It has been noticed that the procedure for changing the email address does not require entering a password. As a result, if an attacker gains access to an active session, they will be able to change the user's password by changing the email address, and then using the password reset mechanism. From a security perspective, changing the email address should be treated in a similar manner to the password changing procedure, which requires entering the current password.

### **TECHNICAL DETAILS (PROOF OF CONCEPT)**

During testing, the email address was changed without the need to enter a password (Settings -> General -> Update Email).

### LOCATION

Email change mechanism.

#### RECOMMENDATION

It is recommended that entering a password be required when changing the email address.

# [IMPLEMENTED][INFO] SECURITUM-234116-004: Enabling 2FA does not require re-authentication

### **STATUS AFTER RETEST**

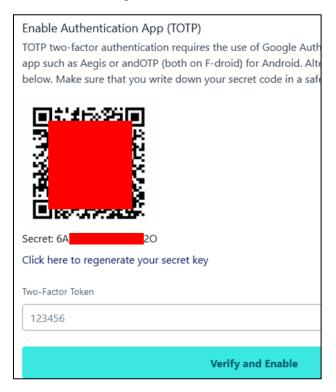
The recommendation has been implemented. During 2FA activation, it is necessary to provide the password.

### **SUMMARY**

It has been noticed that enabling 2FA does not require entering a password. As a result, if an attacker gains access to a user's session, they can activate the 2FA mechanism, thereby blocking the user's access to the account.

### **TECHNICAL DETAILS (PROOF OF CONCEPT)**

Enabling 2FA only requires confirmation with a generated code:



A similar situation also occurs for hardware keys.

### **LOCATION**

2FA management (TOTP and hardware keys).

### **RECOMMENDATION**

To enable 2FA, one should be required to enter a password.

# [PARTIALLY IMPLEMENTED][INFO] SECURITUM-234116-005: Disabling 2FA does not require using 2FA

### **STATUS AFTER RETEST**

The recommendation has been partially implemented. When disabling hardware 2FA, it is necessary to provide the password.

### **SUMMARY**

It has been noticed that when disabling 2FA (TOTP), only a password is required. From a security improvement perspective, it is recommended that a user disabling 2FA should prove that they have access to 2FA. For this purpose, in addition to entering a password, it should be required to use a 2FA or a backup code.

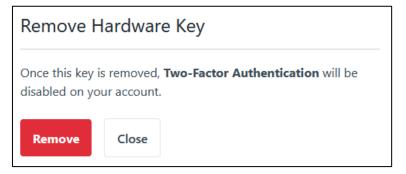
It should be noted that when turning off the hardware key, there is no need to enter even a password.

### **TECHNICAL DETAILS (PROOF OF CONCEPT)**

Disabling 2FA requires only entering a password:

Disable Authentication App (TOTP)	
To disable two-factor authentication enter your password below. You can always en	able it again later if you wish.
Current Password	
••••••	
	Disable Two-Factor Authentication

Disabling hardware key does not require entering even a password:



### **LOCATION**

2FA management (TOTP and hardware keys).

### RECOMMENDATION

To disable 2FA, one should be required to enter a password and use either a 2FA or a backup code.

# [IMPLEMENTED][INFO] SECURITUM-234116-006: Generating a new backup code for 2FA does not require re-authentication

#### STATUS AFTER RETEST

The recommendation has been implemented. When generating a new backup code, it is necessary to provide the password.

### **SUMMARY**

It has been noticed that generating a backup code for 2FA does not require entering a password or using 2FA. From the perspective of enhancing the security of this solution, it is recommended that generating a new code should require re-authentication using a password and optionally 2FA.

### **TECHNICAL DETAILS (PROOF OF CONCEPT)**

Generating a backup code does not require re-authentication:

### Generate New Backup Code

The backup code can be used in a situation where you have lost your 2FA device to allow you to access your account. If you've forgotten or lost your backup code then you can generate a new one by clicking the button below. **This code will only be displayed once** so make sure you store it in a **secure place**. If you have an old backup code saved **you must update it with this one**.

**Generate New Backup Code** 

#### LOCATION

2FA backup code.

#### RECOMMENDATION

It is recommended that generating a new backup code should require re-authentication using a password and optionally 2FA.

# [IMPLEMENTED][INFO] SECURITUM-234116-007: The ability to recreate the state of the application generating one-time codes (TOTP)

### **STATUS AFTER RETEST**

The recommendation has been implemented. Information that allowed the recreation of the application's state, which generates one-time codes, is no longer revealed.

### **SUMMARY**

It has been noticed that after enabling the 2FA mechanism (TOTP), anyone who gains access to an active session can recreate on their device the state of the application generating one-time codes, thereby gaining the ability to bypass the 2FA mechanism during future logins. The entire process is undetectable to the account owner – after the attack, there will be two applications generating the same codes.

### **TECHNICAL DETAILS (PROOF OF CONCEPT)**

If 2FA is enabled, the application's interface does not allow registering a new 2FA device. Only disabling 2FA is possible:

Two-factor authentication, also				
	o known as 2FA or multi-factor, adds an extra la			
your account beyond your username and password. There are <b>two option</b> :				
Authentication App (e.g. Google Authenticator or another, Aegis, andOTP) Key (e.g. YubiKey, SoloKey, Nitrokey).				
When you login with 2FA enabled, you will be prompted to use a security				
, ,	which method you choose below. You can only			
2nd factor authentication enal				
Generate New Backup Cod	e			
	in a situation where you have lost your 2FA de			
,	forgotten or lost your backup code then you can			
, 5	ow. This code will only be displayed once so e an old backup code saved you must update			
te in a secure place. If you have	e an old Backap code saved <b>you must apaate</b>			
	Generate New Backup Code			
Disable Authentication App				
	o (TOTP)			
	o (TOTP)			
To disable two-factor authenti	o (TOTP)			
To disable two-factor authenti later if you wish.	o (TOTP)			
To disable two-factor authenti later if you wish.	o (TOTP)			
To disable two-factor authenti later if you wish.  Current Password	•			

However, it has been noted that in response to a request to **GET /settings/security**, data is returned that allows to recreate the state of the application generating one-time codes (authentication secret and QR code):

```
HTTP/2 200 OK
Date: Tue, 22 Aug 2023 12:03:12 GMT

[...]

{"component":"Settings\/Security", "props":{"errors":{}, "flash":null, "user":{"username":"audytor1", "email":"dt2@securitum.pl", "default_recipient_id":"47485973-fa66-4a80-819f-a07ed0c4f036", "default_username_id":"cb5f2c9e-72df-4f6b-bc9d-dc1974e090be", "subscription":"pro", "beta":false, "incompletePaymentUrl":null}, "errorBags":[], "auth Secret":"6A[...]20", "qrCode":"<?xml version=\"1.0\" encoding=\"UTF-8\"?>\n<svg
xmlns=\"http:\/\/www.w3.org\/2000\/svg\[...]
```

### LOCATION

https://app.addy.io/settings/security

### **RECOMMENDATION**

It is recommended that after enabling 2FA, the application should not return data that allows for the recreation of the state of the application generating one-time codes.